





STAKKAbox[™] JMF | openreach | APPROVED | APPROVED



STAKKAbox™ JMF is a range of modular and structural preformed access chambers that provide a modern alternative to traditionally brick built chambers. This system provides contractors with a means of constructing access chambers safely, quickly and inexpensively, whilst offering superior build quality, reduced defects and enhanced site safety performance over traditional methods.

STAKKAbox™ JMF is designed for use within the telecommunications market and is available in 102, 104 and 106 sizes.

Due to its twinwall design, individual sections are lightweight meaning they can be manually lifted and stacked on top of each other to reach the specified depth required. The STAKKAbox™ JMF chamber system also comes with a wide range of X-TRAS[™] chamber accessories and AX-S[™] access covers to provide a complete network access system.

Using the JMF system, complete chambers can be constructed from excavation to reinstatement in less than one hour.

Contents

STAKKAbox™ JMF	02
Features & Benefits	04
Product Profile	06





Features and Benefits

STAKKAbox™ JMF comprises of 150mm deep sections stacked to the specified depth on top of a concrete or Type 1 base.

Cover Options

Concrete Infill (B125) & Recessed (B125)

Security Options

Sub-security plate and locking covers available.

Drop-in Furniture & Steps

Cable management and steps are fitted by dropping the accessories into pre-formed pockets in the side wall. These allow accessories to be retrofitted after installation without mechanical fixing.

Lightweight

 $STAKKAbox^{M}$ JMF chambers are built by stacking sections to the required depth. Each section weighs under 17kg, making it suitable for a single person to lift under manual handling guidelines.

Rapid Assembly

 $STAKKAbox^{M}$ JMF chambers are significantly faster to install than conventional alternatives, with complete installations typically taking less than one hour. This results in reduced costs for the installer.

Improved Build Quality

Brick and Concrete built boxes regularly produce variable build quality standards resulting in frequent rejection by Openreach inspectors. The use of STAKKAbox™ JMF eliminates this variability and offers a consistent installation every time.

Easy to Overbuild

JMF can be used to retrofit chambers over an existing network or for replacing chambers that have been damaged or need to be enlarged. Where required, ring sections can be cut to bridge over or around existing networks or obstacles.



All Weather Construction

Unlike with brick and concrete built chambers where freezing temperatures and heavy rain can stop work, JMF can be installed in all types of weather.

Easy to Install

No specialist equipment or plant is required in order to install the chamber and there is no need for specialist box builders.

Integrated Systems

Chambers are built to the required depth by adding 150mm sections. Each ring section is castellated to positively interlock with the unit above and below. Cover options and accessories can then be added to complete the system.

Base Options

A base can be constructed from the following methods:


- 1. 50mm of dry mix concrete on 100mm of compacted Type 1.
- 2. 150mm of compacted Type 1.
- **3.** 150mm deep concrete base (C20 or dry mix) or 50mm of ready mix concrete on 100mm of compacted Type 1.

'NEW' Ring Section Design

The surface plane of the chamber ring section incorporates a new custom textured tread pattern to increase mortar grip and reduce lateral movement. Recessed locator grout bars for positive frame location to reduce movement.

Easy-cut Duct Entries

Duct entries can be cut as and where required using a hole saw mounted on a cordless drill. The chambers incorporate guides which identify drilling points to ensure correct duct spacing.



Product Profile



Cover Options

Designed to provide seamless integration with the STAKKAbox™ range of chambers the AX-S™ cover range offer flexibility in size and design with security options for locking.

AX-S™ Concrete Infill



- Covers lift and slide out
- One-person operation
- No inherent scrap value
- Can be locked
- Kitemarked by BSI
- Approved concrete cover for a range of telecoms network operators including Virgin Media, CityFibre and Openreach

AX-S™ Recessed



- 86mm deep to suit 60mm block
- Can be filled with any material
- Tapered cover and centralised lifting keyholes
- Can be locked
- Kitemarked by BSI
- The only approved concrete cover for a range of telecoms network operators including Virgin Media, CityFibre and Openreach

Product	Concrete Infill	Recessed
JMF 102		•
JMF 104		•
JMF 106	•	•

Accessories

Available pre-fitted or as an add-on, the X-TRAS™ accessories range improves the performance of access chambers, enhances existing systems, reduces build time and ensures safety.

Cable Management







Product	Drop-in Wall Bracket	Drop-in Step	Sub-security
JMF 102			
JMF 104			•
JMF 106		•	•

^{*750}mm deep or greater requires a step every 300mm








JMF 102 **JMF 104** 725mm x 255mm

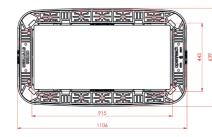
915mm x 445mm



*Not to scale

JMF 106

1310mm x 610mm



Typical depth Cubis Internal Depth per Weight per Product Dimensions section of chamber section **Product Code** 10901300 JMF 102 725mm x 255mm 150mm 600mm 5.8kg JMF 104 915mm x 445mm 10.9kg 10901301 150mm 600mm 10901302 JMF 106 1310mm x 610mm 150mm 750mm 16.2kg

Patent Pending

UK Design Registrations: 6141504 - 6141517, 6141519 - 6141530

Page 6 Page 7



Driven by Innovation

Innovation is the engine that has driven Cubis Systems to its position as global leader in the design and manufacture of access chambers and cable ducting systems.

Inspired by innovation, we have developed quality products that replace traditional construction materials like bricks and concrete. Our lightweight plastics, incorporating intelligent design features, are used in the construction of infrastructure networks for the rail, telecoms, water, construction and power markets worldwide. Cubis products can be installed much faster than traditional methods and therefore save our customers both time and money.

Cubis manufactures the preformed STAKKAbox™ network access chamber systems, the AX-S™ access covers range, a MULTIduct™ multiple duct system and the PROtrough cable troughing system at sites throughout the UK and Ireland. These innovative products are exported to more than 25 countries throughout the world.

At Cubis we are committed to ongoing innovation and dedicated to delivering absolute product quality, detailed technical customer support and the highest levels of customer satisfaction.

Contact Cubis:

Head Office: 4 Silverwood Industrial Estate, Lurgan, Co. Armagh, BT66 6LN, Northern Ireland

Telephone: +44 (0)28 38 313 100 Email: info@cubis-systems.com





